

MECKLENBURG COUNTY PRETRIAL SERVICES

JESSICA IRELAND, MPA

PROGRAM MANAGER





## Agenda

- Pretrial Services Overview
- Historical Data
- Implementation of the PSA
- Current Data
- Questions





## Pretrial Services Program Overview

Total Employees: 18 FTE

Budget: 1.6 million

Completed Assessments: 13,211

Average Caseload: 220





### Questions We Started to Ask:

- Who is in our jail?
- Why are they in our jail?
- Who are we releasing?
- Who are we supervising?
- What are our bond setting practices?





### Where we were...

Charge	Secure
Driving While License Revoked	99%
Driving While Intoxicated	95%
Paraphernalia	99%
Resisting	97%
Possess Marijuana	98%



#### Rational for Risk-based Decision Making

- Protect public safety
- Promote objective decisions and reduce biases
- Use system resources wisely
- Uphold "least restrictive means" in state statute
- Preserve legal and constitutional rights afforded defendants



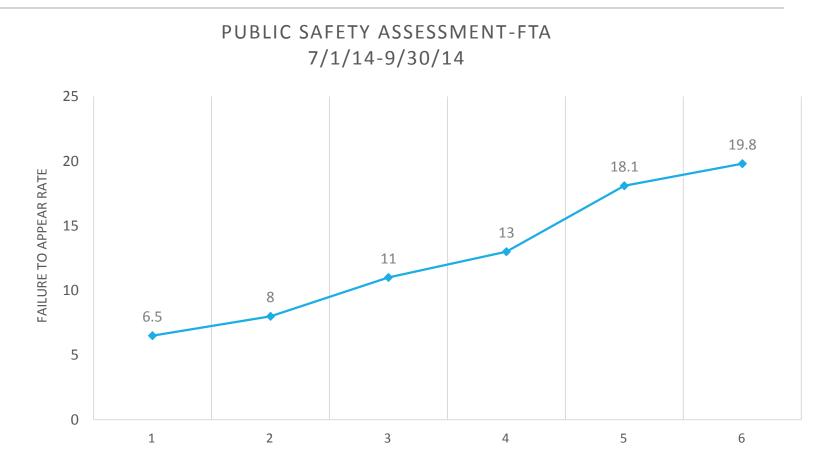
### **PSA** Implementation

- Implemented June, 2014
- Contains 3 scales: NCA, FTA and violent flag
- A tool to measure risk
- Completed by staff prior to first appearance
- Does not include interview dependent questions



		Release Decision-Making Matrix					
		New Criminal Activity (NCA) Score					
		NCA 1	NCA 2	NCA 3	NCA 4	NCA 5	NCA 6
Risk of Failure to Appear (FTA) Score	FTA 1	WPA or UNSECURED	WPA or UNSECURED				
	FTA 2	WPA or UNSECURED	WPA or UNSECURED	UNSECURED or ADMINISTRATIVE CDPO	SECURED STANDARD / CDPO	SECURED/ INTENSIVE / CDPO	
	FTA 3		UNSECURED or ADMINISTRATIVE CDPO	SECURED STANDARD / CDPO	SECURED STANDARD / CDPO	SECURED/ INTENSIVE / CDPO	SECURED/DETAIN
	FTA 4		SECURED STANDARD / CDPO	SECURED STANDARD / CDPO	SECURED/ INTENSIVE / CDPO	SECURED/DETAIN	SECURED/DETAIN
	FTA 5		SECURED STANDARD / CDPO	SECURED INTENSIVE / CDPO	SECURED/ INTENSIVE / CDPO	SECURED/DETAIN	SECURED/DETAIN
Risk	FTA 6				SECURED/DETAIN	SECURED/DETAIN	SECURED/DETAIN

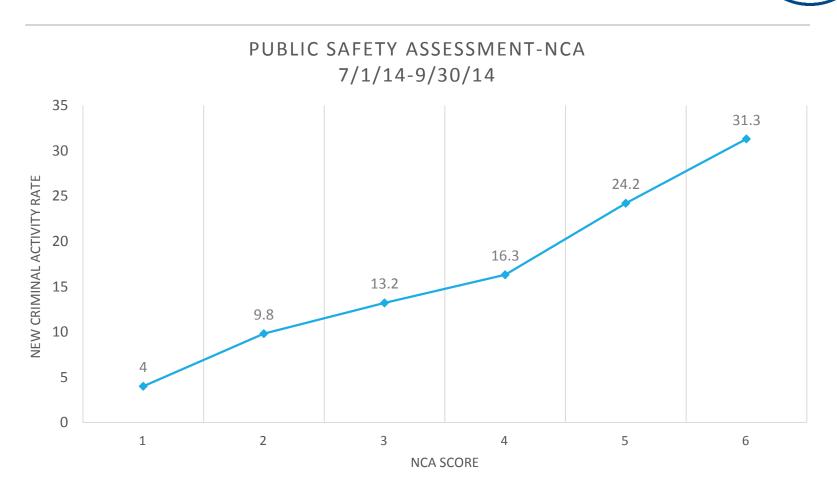




FTA SCALE

# M C A F

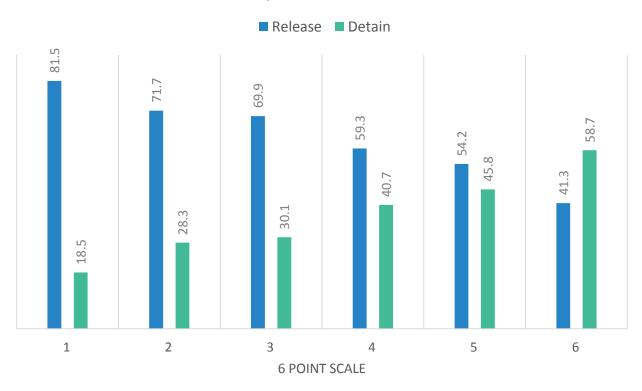
# Transformational Change-Mecklenburg County







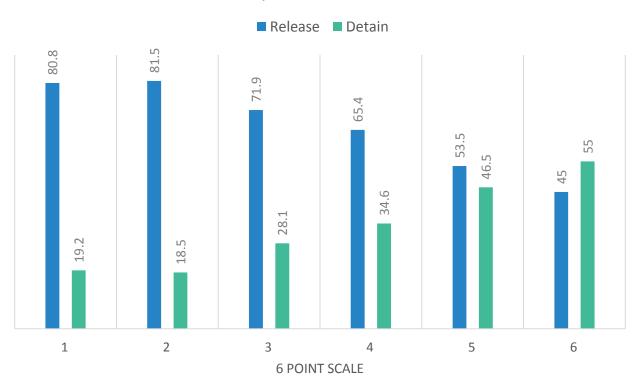
#### RELEASE/DETAIN RATES-FTA







### RELEASE/DETAIN RATES NCA



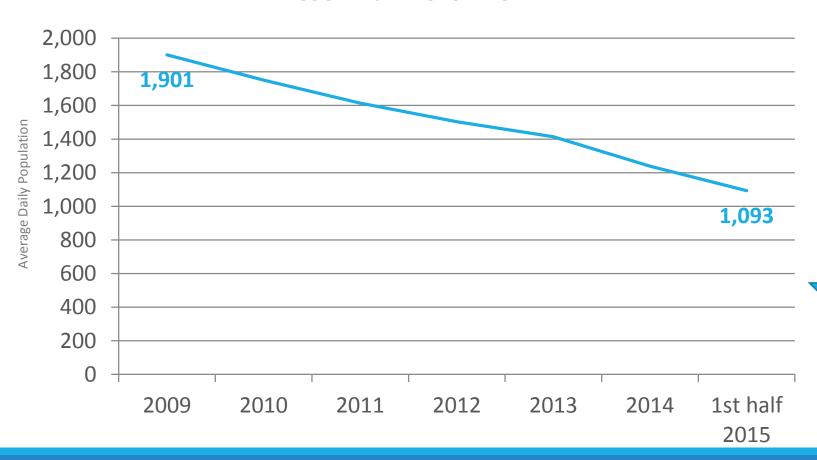


#### Where we are...

	2009	2015
Secured	49%	43%
Cash	8%	1%
Custody	2%	1%
Unsecured	5%	28%
Written Promise	4%	1%
Other	32%	26%



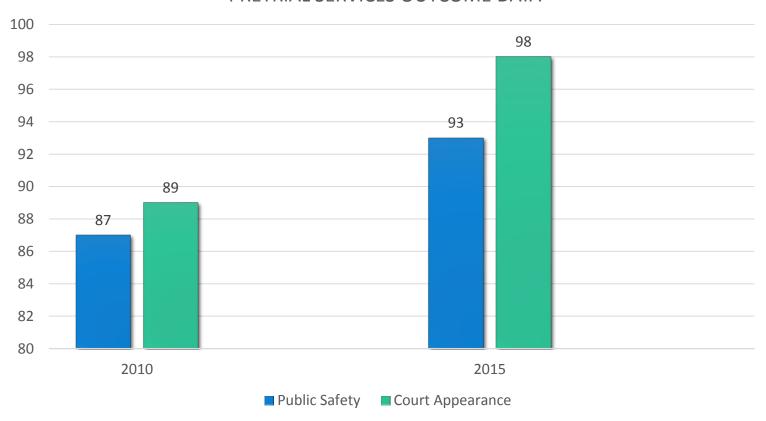
#### **COUNTY JAIL POPULATION**







#### PRETRIAL SERVICES OUTCOME DATA





#### Smart Detention – Safe Release

- Risk-based pretrial decision making
- Using objective data to inform release decisions
- Safely reduced jail population
- Significant increase in unsecure bonds
- Program outcomes improved
- All of this, without compromising public safety



